

FBP 24 / FBP 26

Truck-mixer pump



Vertical reach 23.80 m / 25.80 m

Concrete output max. $61 \text{ m}^3/\text{h}$ Pressure on concrete max. 71 barNominal volume 7 m^3





The FBP 24 and FBP 26 from SCHWING-Stetter

Advantages and benefits at a glance



Unique operating comfort

Greater comfort and higher occupational safety: the entire FBP is operated from the ground, except for the cleaning of the mixing drum. All control elements have been combined ergonomically with two central control units. For greater comfort and shorter set-up times.



Proven boom construction

FBP 24 / FBP 26 Truck-mixer pump

The RZ-folding boom consists exclusively of straight boom elements without any bends or kinks resulting in a small boom width, low boom weight and higher torsional stiffness. The Z-folding final boom section and its 264° opening angle increases the flexibility.





Low-maintenance and easy cleaning

Specifically designed for truck-mixer pumps: the compact S-ROCK. Its legendary robustness and easy cleaning reduce the maintenance costs and cleaning time to an unmatched low.



Boom or hose

The rotating outlet (optional) expands the FBP applications. In addition to the classic concrete placing via the boom, the truck-mixer pump will also pump concrete or screed via hose pipes to cover the areas the boom cannot reach. For more flexibility and higher machine utilisation.



Manoeuvrable and compact

The short rear overhang of the FBP makes manoeuvring at the job site easier and decreases the risk of damage in rough terrain. The small outrigger footprint ensures high set-up flexibility whilst ensuring safe support even on the most restricted construction sites. The large rear outriggers can even be used without pads in many cases.



Packing more equipment into a truck-mixer pump makes it much more flexible and able to serve a wider variety of situations. Therefore the FBP 24 and FBP 26 provide numerous storage options. Hoses up to 5 m in length can be safely carried along in the aluminium trays mounted on both sides, and in the tool box on the right side is space for couplings, tools and other accessories.



Easy to service

Daily filling and emptying of the water box can be carried out easily and safely from the ground. Changing the pumping piston can also be done in no time: free access to the water box allows guick work and ensures short downtimes.



FBP 24 / FBP 26 Truck-mixer pump

The ROCK. Extremely robust.

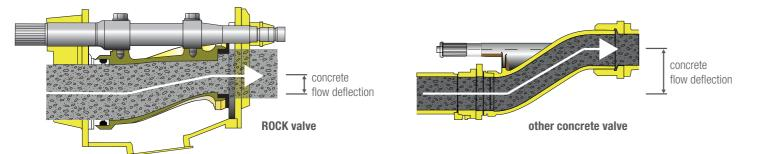
Faster clean with less water.

Due to its straight design, in comparison to other concrete valves, the ROCK valve is easier and quicker to clean. It also provides a direct view into the delivery cylinder and of the pumping pistons. The pump kit can therefore be cleaned easily and conveniently within just two strokes. This saves water and reduces the time needed for cleaning.



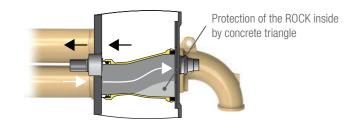
Optimum geometry for low-friction concrete flow.

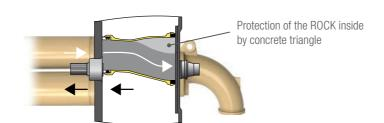
The smaller the concrete flow is diverted in the concrete valve, the lower the pressure loss and wear at this point. And that is precisely the case with the ROCK valve: its optimum geometry ensures a straight and thus extremely low-friction concrete flow out of the delivery cylinder into the outlet. This reduces wear in the concrete valve and minimises the energy required for the drive. It also ensures the lowest maintenance and operating costs.



Intelligent wear protection.

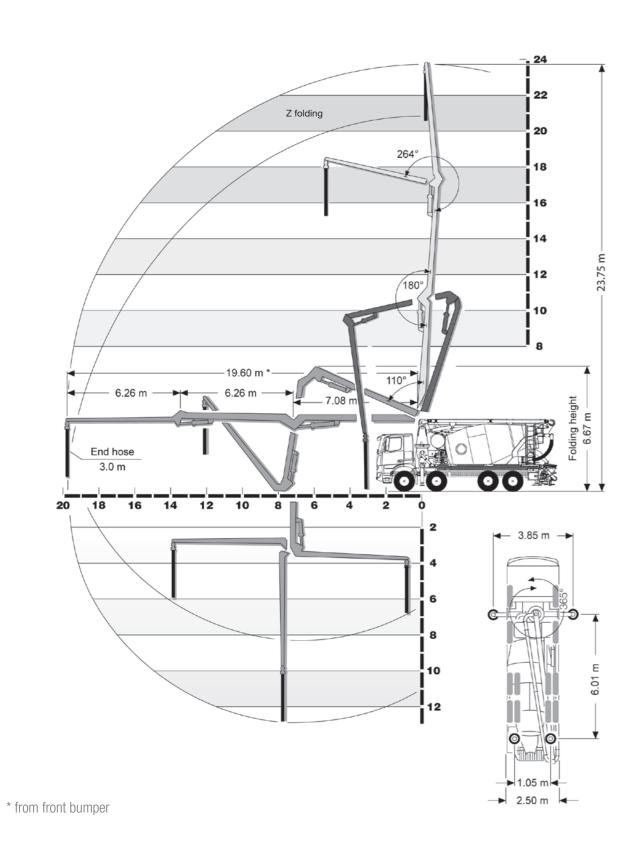
The wear in the concrete valve is particularly high as the concrete is fed into the outlet at high pressure. In order to minimize this wear, at the most heavily loaded point of the ROCK concrete does not rub on steel, but rather on concrete. This is because the intelligent design of the ROCK leads to the formation of a concrete triangle after each shift. Protected by this concrete layer, the ROCK has a significantly longer service life than other concrete valves. For noticeably more profit per m³.



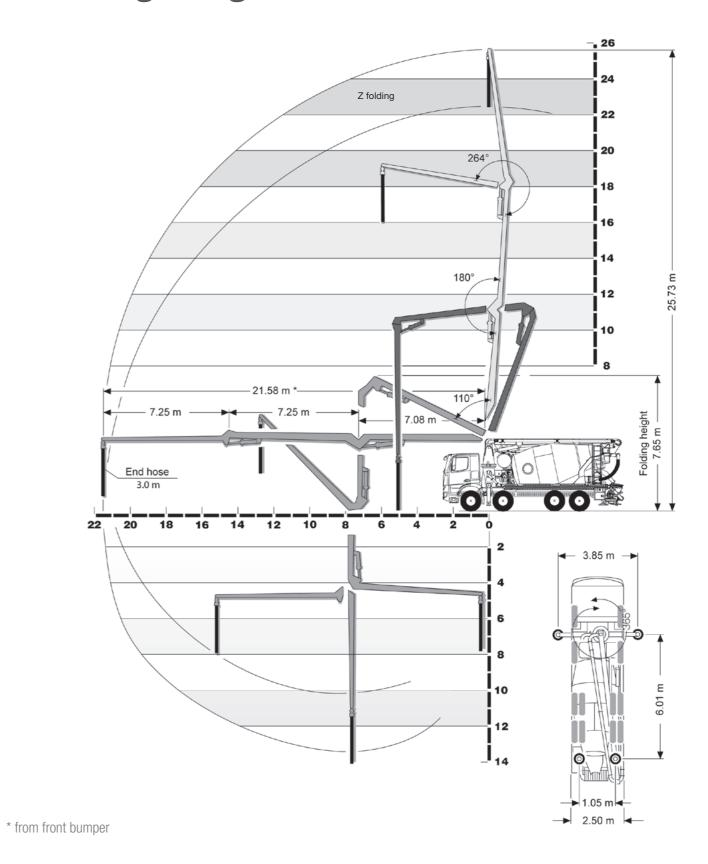




Working range FBP 24



Working range FBP 26



Technical data

Performance		FBP 24	FBP 26		
Pump kit		P1020 P1020			
Delivery cylinders	mm	200 x 1,000	200 x 1,0	000	
Concrete output max.	m³/h	61	61		
Pressure on concrete max.	bar	71	71		
Stroke rate max.	1/min.	32	32		
Concrete valve		S-ROCK	S-ROCK		
Hydraulic system					
Design		open system			
Hydraulic tank	I	325			
Drum					
Туре		AM 7 FHC3			
Nominal volume	m³	7			
Compressed air water tank	l	650			
Boom		24 Z	26 Z		
Delivery line		DN 125 (Option: DN 100)	DN 100		
Length of end hose	m	3.00	3.00		
Vertical reach	m	23.75	25.73		
Reach depth	m	11.64	13.62		
Horizontal reach	m	19.60	21.58		
Net horizontal reach	m	17.10 (within vehicle width) 19.10 (within vehicle width)		ithin vehicle width)	
Number of boom sections		3	3		
Slewing range		365°	365°		
Folding height	m	6.67	7.65		
Support					
Outrigger width, front	m	3.85			
Outrigger width, rear	m	1.05 (within vehicle width)			
Outrigger load, front	kN	180			
Outrigger load, rear	kN	125			
Chassis (examples*)		Mercedes-Benz Arocs 3243 B	MAN TGS 35.420 BB	MAN TGS 37.420 BL	
Axles configuration		8x4 (2+2)	8x4 (2+2)	8x4 (1+3)	
Wheelbase		4,550	4,300	3,300	
Length		9,775	9,545	9,995	

Equipment & Options

	Standard equipment			
	hydraulic chute adjustment	End hose 3.00 m		
	Plastic outrigger pads	Floodlight on ladder platform		
	Extension chute (plastic insert exchangeable)	Filling level sensor (switches off the drum when hopper is full)		

Selected options



High pressure cleaner



Rotating outlet (for pumping with hoses)



Concrete shut-off-valve



Oil cooler



Drum cover (3/4 or full lock)



Admixture system (compressed-air version)

Flexible in use: the covering for hopper



Covering for hopper in position "Own filling"



Covering for hopper in position "External filling"



Covering for hopper in position "Own + external filling"





SCHWING-Stetter truck-mixer pumps. Flexible transport and placing.

